

Chris Hunter – Managing Director NZ Strong Construction







About NZ Strong

- NZ Owned
- 4 Directors, each with over 20 years working for the largest NZ & Australian construction companies prior to setting up NZ Strong
- Tier 1 capability with a tier 2 flexibility and cost structure
- NZ Strong commenced in 2004 and Auckland focused
- Built a reputation for complex commercial & infrastructural projects





About NZ Strong

- Completed over \$1.3 billion of projects
- Target projects \$15 \$80m, larger projects on their merits
- Focused on counter cyclical clients
- 72 high end project management staff and subcontract out trades
- 8 teams only not turnover focused
- Utilise the latest technology, i.e. CAD/BIM modelling
- Target sectors Airports, Local Govt, Central Govt, Aged Care, Infrastructure, NZX Listed Property Companies

"No private developers"













Our vision is to be the most Trusted & Respected construction company in NZ

"better everyday"

Sir Graham Henry – "I provide people leadership training to NZ Strong"






Lynn Mall – Kiwi Property





















Otahuhu Recreation Pool & Library Complex








Delegat Winery






















Orams Marine







Yellow Treehouse







Total National Construction Values



Figure 2.1.1 All building and construction nationally, by value

Source: BRANZ/Pacifecon/Stats NZ





Total National Non Residential by Purchaser

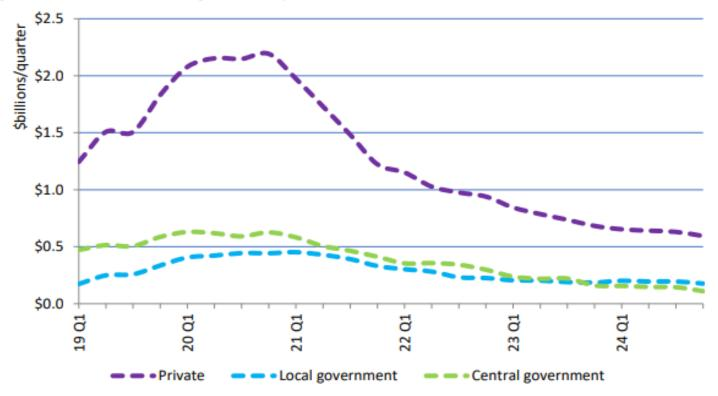


Figure 3.7.1 Non-residential building intentions, by sector initiator and start date

Source: Pacifecon





Total Auckland Construction Values

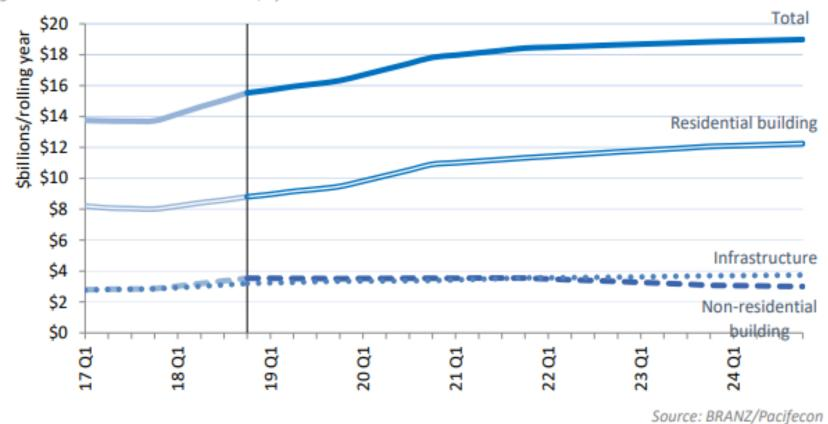


Figure 4.1.1 All construction in Auckland, by value

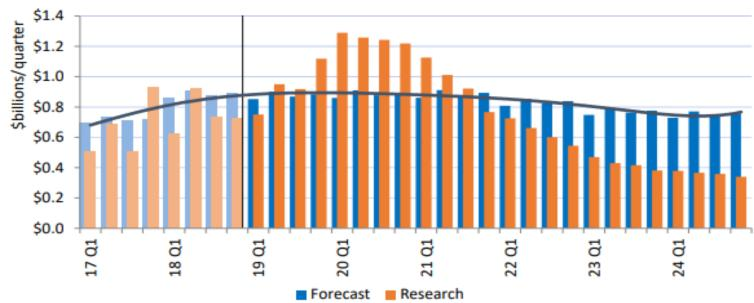


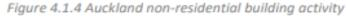


Auckland Non Residential by Purchaser

Auckland non-residential building activity

Non-residential building activity in Auckland grew by 23% in 2018 and is forecast to remain at this high level and peak at \$3.5b in 2021. This coincides with a peak in research values over the next two years that indicate strong non-residential building intentions for the region. Non-residential building is then expected to reduce by 15% to the end of the forecast period.





Source: BRANZ/Pacifecon





Auckland Non Residential by Purchaser

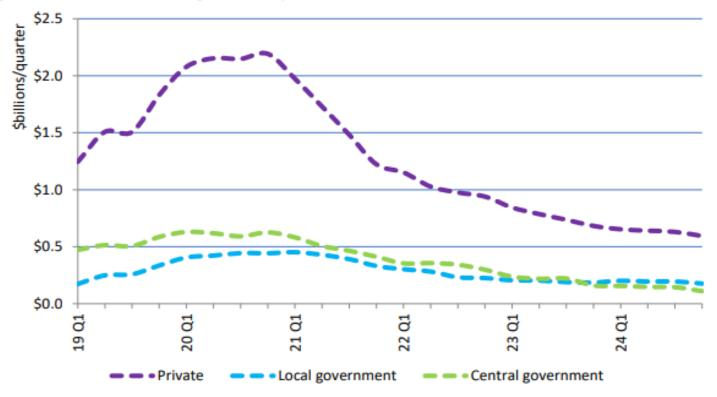


Figure 3.7.1 Non-residential building intentions, by sector initiator and start date

Source: Pacifecon





Facts and Thoughts

- Design currently very poor = time and cost blow outs
- Council consenting good & bad
- Procurement Tier 1 contractors
 - Tier 2 contractors
 - certainty
 - Govt new rules
 - framework model v tender
- Cashflow offsite payments
- Bonding 10% v 5%
- Sub contractor contagion
- Accreditation vertical leaders Group







Questions and hopefully Answers





Current Construction Cycle

Current construction cycle is the most dangerous for a contractor

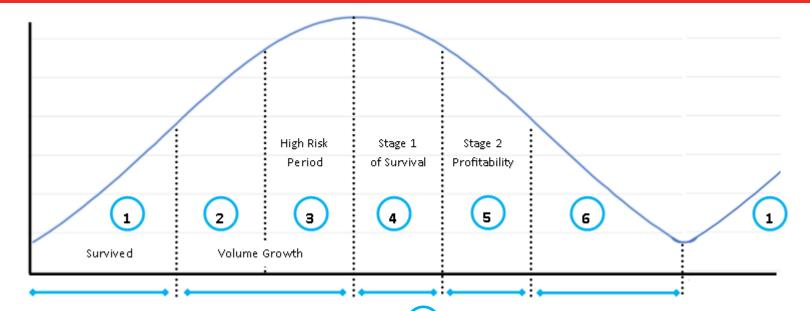


History – Chris Hunter has been through 3 cycles/87 – now 4 cycles crash/Hartners/McKenna/MZ/Ebert,Fletcher,Arrow/ next?





Construction Risk and Profitability



- 1) Volume increases of low base
 - Main contractor & Subs survive on low turnover and low margins.
 - Balance sheet weak
- 2 Win more work
 - High demand of resources
 - Profit increases
 - Price increases

ISO

www.intlcert.com

ww.intlcert.con

• Competition for staff starts

- 3 Contractors price at yesterdays rates = profit downgrade
 - More working capital required which comes out of profits!
 - Increased costs = Profit downgrade
 - Sub prices out of control
 - Risk transfer unmanageable
 - Projects get delayed LD's & P&G blow out
 - Lack of competition
 - Failure



Construction Risk and Profitability



- Business must adjust to drop in volume
 - Old job losses hit bottom line
 - Cost cutting of overheads
 - Start to see more competition, but prices stay stable
 - Main contractors and subs may go into receivership
 - High level of latent liabilities arise
 - Last man standing risk (contractors & clients exposed)

- Continued main contractor and sub receivership
 - Competition drives costs down
 - Contractors take on more risk
 - Profitability on projects slow to return
- Lower volume of work
 - Profit low
 - Further cost cutting





Construction Companies Risk Profile

1980's

- 5% margin
- Mainly building contracts
- Sub warrantees/guarantees direct to client
- Water ingress insurance cover existed
- Design liability predominantly client risk
- Retentions sub's risks
- Paid if paid
- Fit for purpose was client risk predominantly
- Variations were paid + escalation and processing costs

2000 - today

- 5% margin
- GMP/ novated / PPP's high risk contracts
- Joint + Several now
 - i.e. main contractor steps in and assumes sub obligations and liabilities
- No insurance cover and 10 year main contractor watertight guarantee required

Main contractor consumes some of the risk under new laws and performance specifications/ novation of design

Main contractor assumes risks now under new CCA law changes Pay even if not paid = big liability on main contractor

- Main contractor fights to stop clients transferring this risk
- Generally restricted via time bar clauses and no escalation + process costs allowed any more

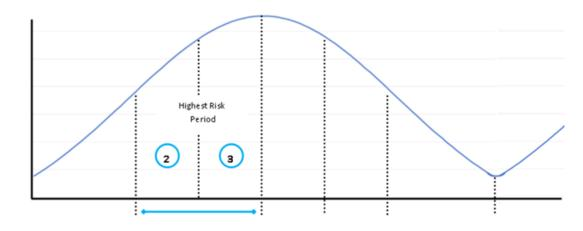




Construction Risk and Profitability

NZ, but particularly Auckland, is in Stage 3 of the construction cycle

- A. 2019/20 is forecast as the peak year
- B. Cash flow v profit
- C. Fletchers chased turnover and have been caught with taking on too much risk These risks include:
 - 1. Taking on design risk with inability to off load risk to subcontractors
 - 2. Pricing escalation risk poorly last year Auckland escalation was 8-16%
 - 3. Not enough quality staff to manage risk & poor design management
 - 4. Massive supply chain price escalation and no competition to control cost
- D. Subcontractors starting to fail and go into receivership
- E. Subcontractor quality poor = time delays, rework costs, LD's called, latent liabilities
- F. Projects being consented but funding restriction and cost blowouts squeezing feasibilities and profitability = projects being shelved or major delays
- G. Desperate developers trying to pass on too much risk
- H. Quality of design at 'lowest level ever'
- I. Chinese developers/contractors/material imports = big risk
- J. Out of town main contractors chasing turnover and risk of local subcontractor market prioritising other incumbent main contractors







How Have We Let Ourselves Take On Too Much Risk

- No real barriers to entry
- Our industry has NO strong voice with teeth to protect our sector
- Too many Contractors prepared to take on risks or don't understand risks
- Too many fly by night Main Contractors! They won't be there when you call on guarantees
- Not looking after our Subs lowest price (procurement)
- Gate keepers (Procurement officers/PQS/PM's) not protecting industry lowest price/tender v non price attributes (Value & Out Turn cost)
- Lawyers lack a balanced view on risk transfer
- Government not understanding & leading the drive downwards ie lowest tender procurement
- Accepting poor design & coordination
- Where is BRANZ when the industry relies on them!!





Leadership starts at the top - Government

Horizontal (civil) construction has made ground in terms of:

- Controlling Govt thinking, procurement, and expenditure
- Helping align local Govt & private sector spend and procurement

= Less fragmentation, well capitalised companies = control risk transfer & procurement via value proposition

We must get a seat at the top table and influence our future like the Horizontal Sector has done = Start with a change in Govt Procurement Attitude





In the mean time Managing our Risks

How to handle the risks now and in the future

- Target clients that have counter cyclical spending & diversified project book
- Lower turnover through this period and focus on servicing the project
- Know your scale to handle ups/downs
- Management that stays close to the projects (IP close to coal face)
- Governance with clear strategy on managing/sustaining growth
- Focus on more variable cost than fixed
- Choose the right procurement method & engage Subs early
- Avoid Design & Build contracts v risk contingency (DD & escalation)
- Focus on design quality don't short change/reduce time frames





Managing Risk

How to handle the risks now and in the future

- Focus on cash flow to support biz
- Focus on profit per person
- Grow retained earning avoid sucking too much dividends out
- Endorse credit works
- Endorse insurance retention
- Focus on tier 1 subcontractors that will or have shown long term stability and will stand by their warrantees and guarantees
- Be careful around foreign companies quality and longevity

Put **EGO** in a cupboard and don't let it out!!

and last but not least...informed and supportive banking partners.





Don't Stuff up a Great Opportunity

ECI – Early Contractor Involvement

Feed back to date = poor outcomes & not taking it seriously =Also clients not necessarily using ECI correctly

- Greatest opportunity to de-risk a project for client/consultants/contractors/Subs
- Everyone wants CERTAINTY
- Design to the budget not price a design
- Get right contractor with the right expertise early
- Get the right Subs on early with the right expertise
- Contractor/Sub to help influence design
- Contractor/Sub help market test pricing at all design stages and share tasks with PQS
- Collaborative approach
- Balanced risk transfer

Price competitiveness can be achieved by 2 staged tendering: 1- Main Contractor P&G, margin,

2-85% trade tendering = 100% competitive tender pricing





- The industry has a 5-7 years strong work load ahead
- It's a very positive future for the construction industry not without risks, but risks that can be carefully managed if you apply the right experience

• We need Teeth!





